FREE BUTTCRFLY Mystery Picture

1	2	3	4	5	6	7	8	9	10
11	12	13	14	15	16	17	18	19	20
21	22	23	24	25	26	27	28	29	30
31	32	33	34	35	36	37	38	39	40
41	42	43	44	45	46	47	48	49	50
51	52	53	54	55	56	57	58	59	60
61	62	63	64	65	66	67	68	69	70
71	72	73	74	75	76	77	78	79	80
81	82	83	84	85	86	87	88	89	90
91	92	93	94	95	96	97	98	99	100





Thank you for downloading! I hope the activity is fun and useful for your students!

If you have any questions or comments about this product, please email me: <u>lauren@mrsthompsononline.com</u>

For more fun reading and math resources, visit me on <u>TpT</u>!



Hundreds Chart Mystery Pictures

There are 4 versions of each picture! Look for the small circled number on the page as a guide.

- $lacel{eq: Intermediate}$ Simple picture with numbers on the chart
- 2 Simple picture with blank chart
- **3** Full picture with numbers on the chart
- Full picture with blank chart

1	2	3	4	5	6	7	8	9	10
11	12	13	14	15	16	17	18	19	20
21	22	23	24	25	26	27	28	29	30
31	32	33	34	35	36	37	38	39	40
41	42	43	44	45	46	47	48	49	50
51	52	53	54	55	56	57	58	59	60
61	62	63	64	65	66	67	68	69	70
71	72	73	74	75	76	77	78	79	80
81	82	83	84	85	86	87	88	89	90
91	92	93	94	95	96	97	98	99	100

1	2	3	4	5	6	7	8	9	10
11	12	13	14	15	16	17	18	19	20
21	22	23	24	25	26	27	28	29	30
31	32	33	34	35	36	37	38	39	40
41	42	43	44	45	46	47	48	49	50
51	52	53	54	55	56	57	58	59	60
61	62	63	64	65	66	67	68	69	70
71	72	73	74	75	76	77	78	79	80
81	82	83	84	85	86	87	88	89	90
91	92	93	94	95	96	97	98	99	100

Name _____

Hundreds Chart Mystery Picture #46 •

Use the key to color in the correct squares and reveal the hidden picture.

	2	3	Ч	5	6	7	8	q	10
	12	3	14	<u>L5</u>	16	17	8	p	20
21	22	23	24	25	26	27	28	29	30
31	32	33	34	35	36	37	38	3d	40
Ч	42	43	ЧЧ	45	46	47	48	49	50
51	52	53	54	55	56	57	58	59	60
61	62	63	64	65	66	67	68	69	70
71	72	73	74	75	76	77	78	79	80
81	82	83	84	85	86	87	88	89	90
q	q2	d3	qy	95	96	q7	q 8	qq	100

Black - 2, 3, 8, 9, 11, 14, 17, 20, 21, 22, 29, 30, 31, 33, 38, 40, 41, 50, 51, 52, 53, 54, 57, 58, 59, 60, 62, 69, 72, 74, 77, 79, 82, 89, 92, 93, 94, 97, 98, 99


Orange - 12, 13, 18, 19, 23, 24, 27, 28, 32, 34, 37, 39, 42, 43, 44, 47, 48, 49, 63, 64, 67, 68, 73, 78, 83, 84, 87, 88

Name _____

Hundreds Chart Mystery Picture #46 @

Write #s 1-100 on the chart.

Use the key to color in the correct squares and reveal the hidden picture.



Black - 2, 3, 8, 9, 11, 14, 17, 20, 21, 22, 29, 30, 31, 33, 38, 40, 41, 50, 51, 52, 53, 54, 57, 58, 59, 60, 62, 69, 72, 74, 77, 79, 82, 89, 92, 93, 94, 97, 98, 99

Orange - 12, 13, 18, 19, 23, 24, 27, 28, 32, 34, 37, 39, 42, 43, 44, 47, 48, 49, 63, 64, 67, 68, 73, 78, 83, 84, 87, 88

Name _____

Hundreds Chart Mystery Picture #46 3

Use the key to color in the correct squares and reveal the hidden picture.

	2	3	Ч	5	6	7	8	q	10
	12	3	Ц	<u>L5</u>	16	17	8	p	20
21	22	23	24	25	26	27	28	29	30
31	32	33	34	35	36	37	38	3d	40
Ч	42	43	ЧЧ	5	46	47	48	Чq	50
51	52	53	54	55	56	57	58	59	60
61	62	63	64	65	66	67	68	69	70
71	72	73	74	75	76	77	78	79	80
81	82	83	84	85	86	87	88	89	90
q	q2	d3	qų	95	96	q 7	q 8	qq	100

Black - 2, 3, 8, 9, 11, 14, 17, 20, 21, 22, 29, 30, 31, 33, 38, 40, 41, 50, 51, 52, 53, 54, 57, 58, 59, 60, 62, 69, 72, 74, 77, 79, 82, 89, 92, 93, 94, 97, 98, 99

Blue - I, 4, 5, 6, 7, 10, 15, 16, 61, 70, 71, 80, 81, 90, 91, 95, 96, 100


Orange - 12, 13, 18, 19, 23, 24, 27, 28, 32, 34, 37, 39, 42, 43, 44, 47, 48, 49, 63, 64, 67, 68, 73, 78, 83, 84, 87, 88

Name ____

Hundreds Chart Mystery Picture #46 @

Write #s 1-100 on the chart.

Use the key to color in the correct squares and reveal the hidden picture.




Black - 2, 3, 8, 9, 11, 14, 17, 20, 21, 22, 29, 30, 31, 33, 38, 40, 41, 50, 51, 52, 53, 54, 57, 58, 59, 60, 62, 69, 72, 74, 77, 79, 82, 89, 92, 93, 94, 97, 98, 99

Blue - I, 4, 5, 6, 7, 10, 15, 16, 61, 70, 71, 80, 81, 90, 91, 95, 96, 100

Orange - 12, 13, 18, 19, 23, 24, 27, 28, 32, 34, 37, 39, 42, 43, 44, 47, 48, 49, 63, 64, 67, 68, 73, 78, 83, 84, 87, 88

Grab the BUNDLE for fun bractice all year long!





Please note, this product is for personal classroom use by a single teacher. If you would like to share this resource with others, please direct them to my site so they can download it from there. Thanks!!

You may:	You may not:
•Use this item for your own	•Give this item to others
personal use	•Copy this item for use by
•Use this item for your own	others
classroom and students	 Post this item on a website
•Make copies for use in your	•Copy or modify any part of
classroom and students	this item to offer others for
	free or for sale

©2013 Lauren Thompson, Mrs. Thompson's Treasures. All rights reserved. Permission is granted to copy for personal classroom use. Copying any part of this product and placing it on the internet in any form is strictly forbidden. Doing so is a violation of the Digital Millennium Copyright Act (DMCA)

Fonts & Clip Art Credit







Melonheadz

Illustrations



Charlotte'

Clips





